





Cognia Canvas usage for 2024 OSTP TA/TP Training


March 4, 2024

Overview – Cognia Canvas Solution*

- Requirements
 - Internet Connection
 - Valid Email Address
- Process
 - Registration and Enrollment Cognia Canvas Catalog
 - Course Content and Assessment Cognia Canvas Learning Management System
 - Certificate Delivery and Storage Cognia Canvas Catalog

*Note: OSDE has a separate SDE Canvas account for monitoring activities. The Cognia Canvas account is only for module training.





Enrollment and Account Creation Instructions

Go to the appropriate Catalog Module Landing page

Test Administrator Training

For Test Administrators Training:

https://catalog.cognia.org/browse/oktesting/tat

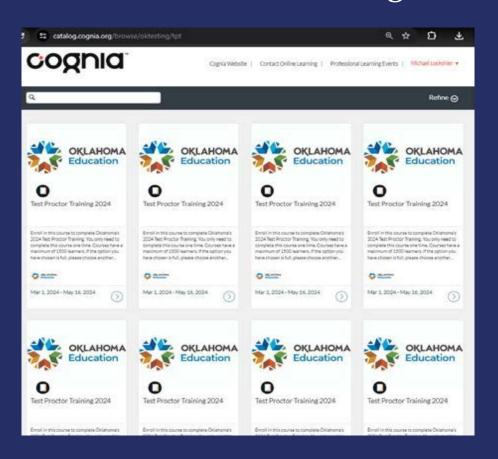
<u>Test Proctor Training</u>

For Test Proctor Training:

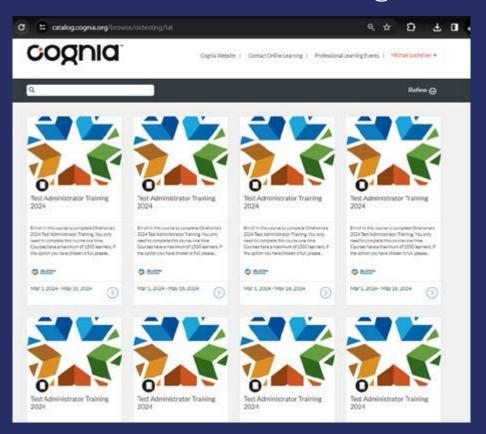
https://catalog.cognia.org/browse/oktesting/tpt

Landing Pages- Choose Course

Test Proctor Training



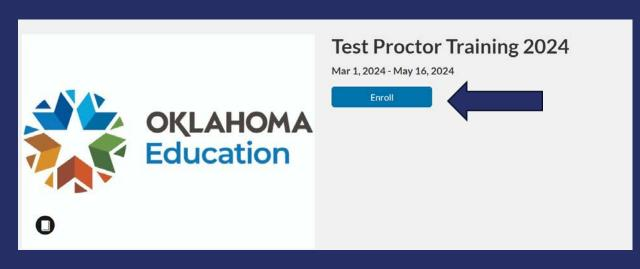
Test Administrator Training





Enroll

Test Proctor Training



Test Administrator Training

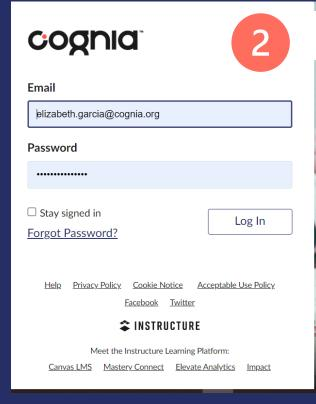


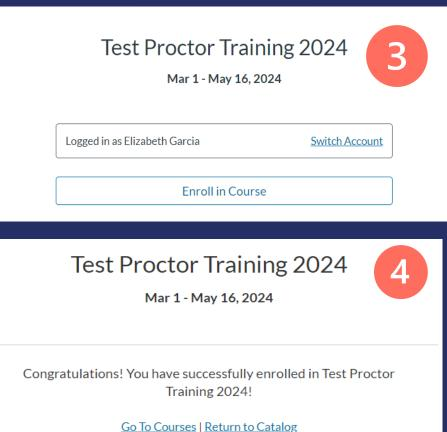
Existing Account- Enroll

- If you took this training last year, #1 Sign in to Enroll, #2 type your username/password and log in. #3 Enroll in Course. #4 Now enrolled.
- If you don't remember your username and password from last year, please contact <u>clientcare@cognia.org</u> for assistance.



If you no longer have your email address from last year, please set up a new Canvas Account with your new email address.



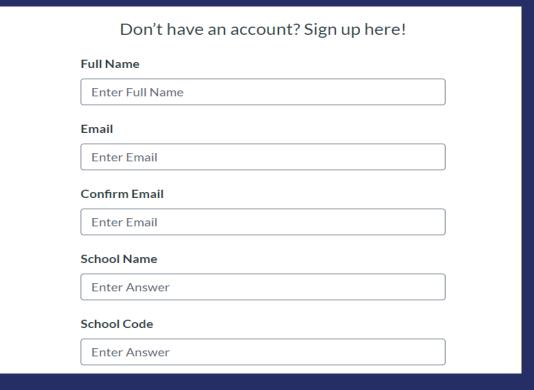


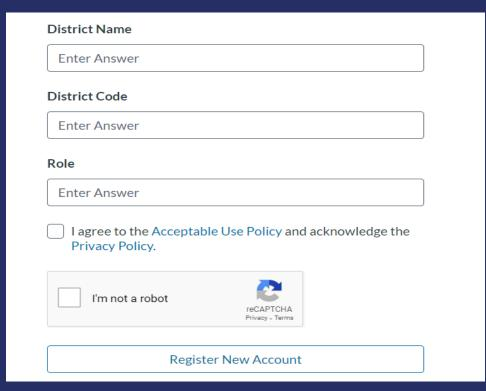
New Account- Sign Up

- If this is your first time taking this training, you must create a new Canvas login for Cognia's Canvas.
- If you have a different email than last year, you must create a new Canvas login for Cognia's Canvas.

Reminder:

Register with your official name that appears on your teaching certificate!

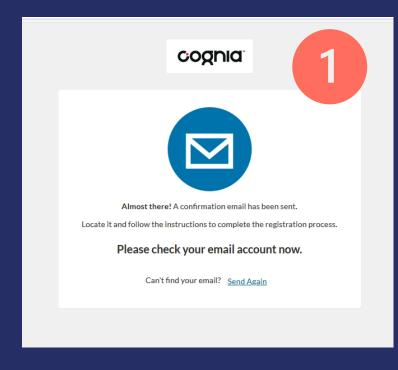


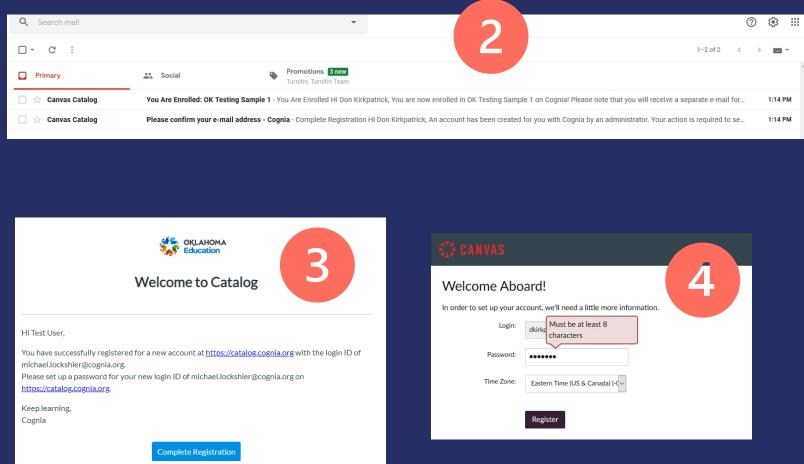




New Account- Email Account Verification

If this is your first time taking this training, you must create a new Canvas login for Cognia's Canvas.



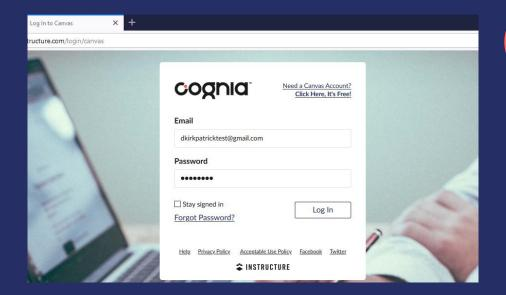




Registration







2

#1 Receive your registration email. Click "Access Your Dashboard".

#2 Log in using the username/password you created.





Cognia Canvas Learning Management System

Online Classroom- Taking Module

Login and Landing Page



#1 Login.

TPT-24-01 Test Proctor Training 2024 01 Home

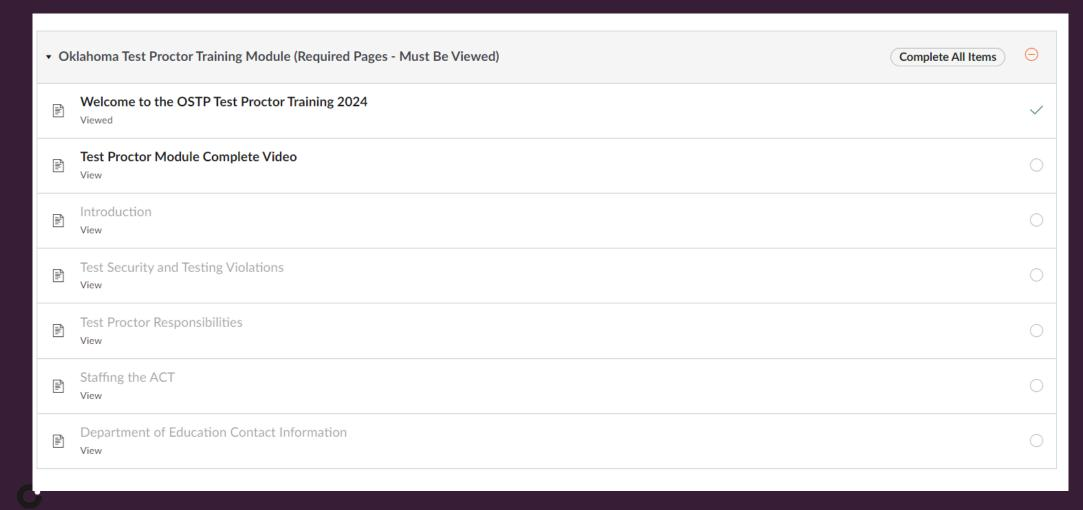
#2 Click "Begin Here" to start the module.



Immersive Reader

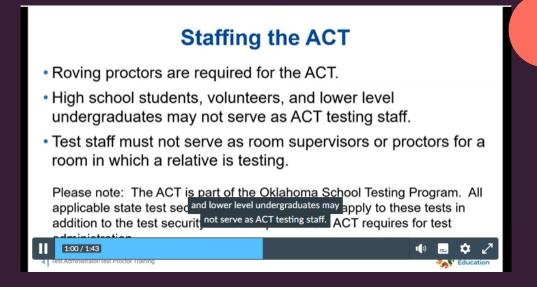
Course Modules

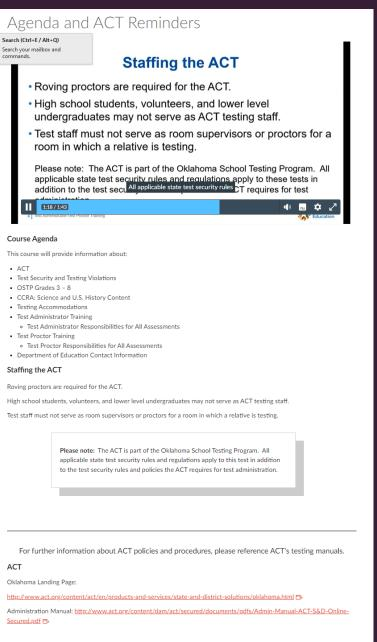
View the complete module video or view the module by section.



Module Content

#1 Each page of content begins with a video that covers all the material on the page. The video is captioned in English, can be resized to full screen, and played at various speeds and quality levels.





◆ Previous

2

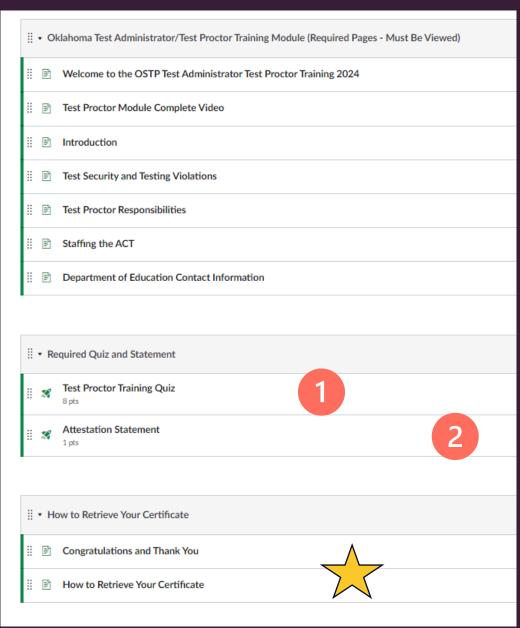
#2 Below the video is a text version of all the content, including call out boxes and links where appropriate.

Next ▶

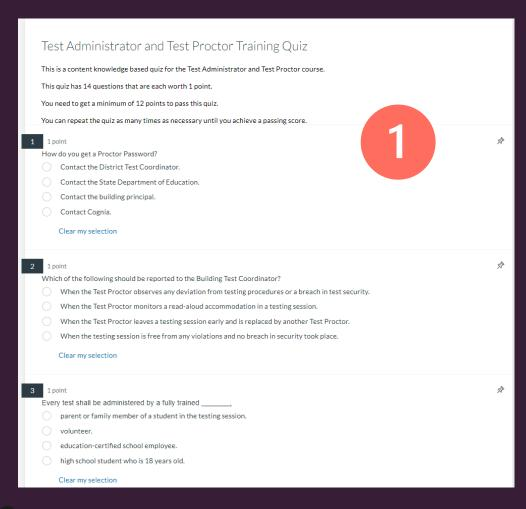
Next Steps After Module

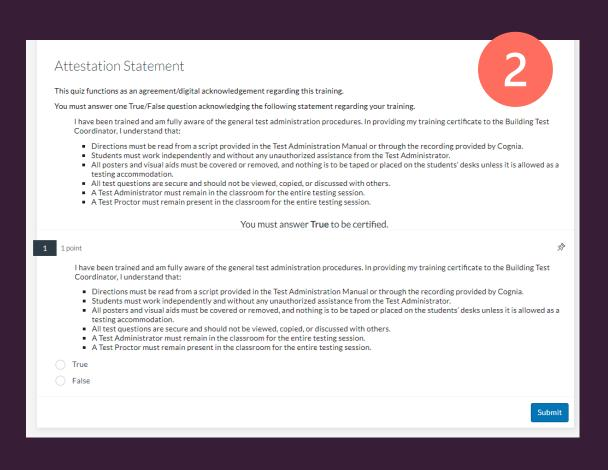
#1 Take the Module Quiz. Need 80% to pass!

#2 Complete
Attestation Statement.
This **MUST** be
completed to get a
certificate.



Module Quiz & Statement





Certificate Instructions

How to Retrieve Your Certificate

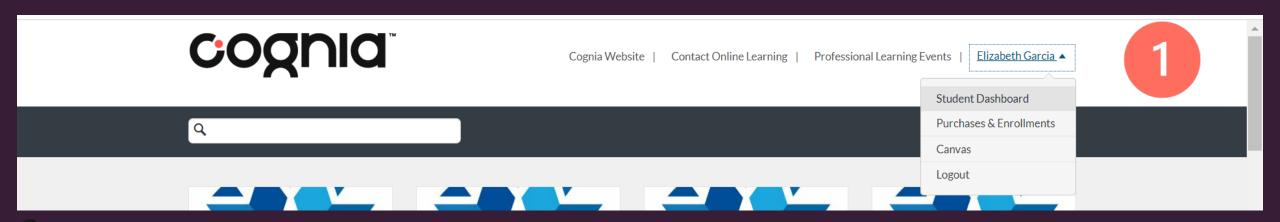
catalog.cognia.org/dashboard/completed

Your certificate has been emailed to the account you used for this course. You will be able to access your certificate from your email.

You can also access your certificate by returning to the course catalog and 1) selecting Student Dashboard and 2) clicking the Completed tab.

You may need to login again using the same email/password you created for this course.

From there you can **view** and/or **download** your certificate (3).



Certificate Instructions

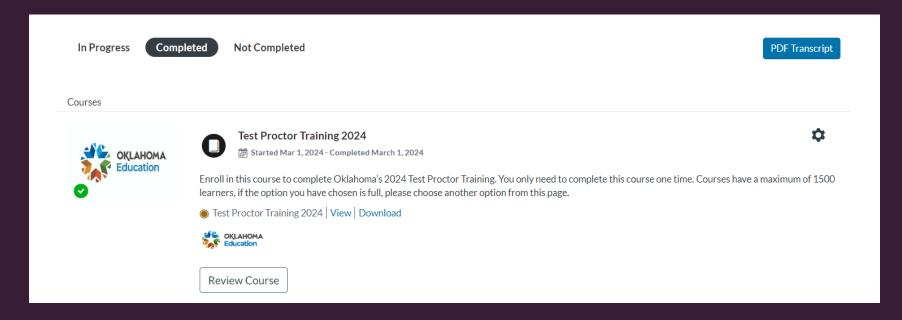
How to Retrieve Your Certificate

Your certificate has been emailed to the account you used for this course. You will be able to access your certificate from your email.

You can also access your certificate by returning to the course catalog \Rightarrow and 1) selecting **Student Dashboard** and 2) clicking the **Completed** tab.

You may need to login again using the same email/password you created for this course.

From there you can view and/or download your certificate (3).



2

3

Certificate Instructions

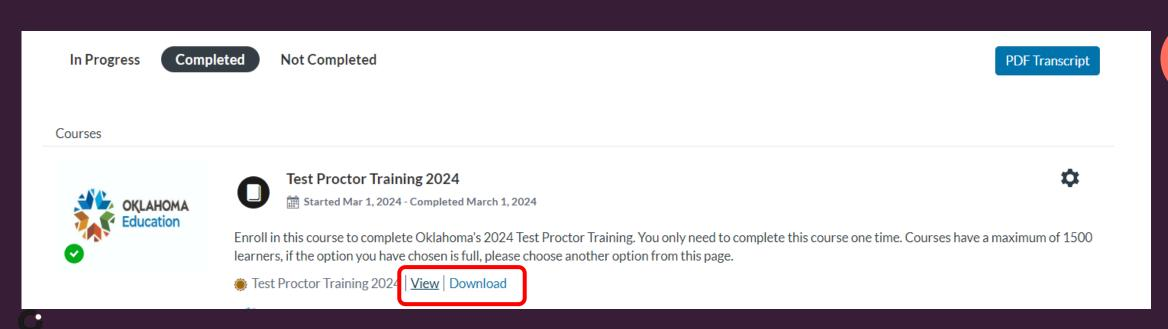
How to Retrieve Your Certificate

Your certificate has been emailed to the account you used for this course. You will be able to access your certificate from your email.

You can also access your certificate by returning to the <u>course catalog</u> \Rightarrow and 1) selecting **Student Dashboard** and 2) clicking the **Completed** tab.

You may need to login again using the same email/password you created for this course.

From there you can **view** and/or **download** your certificate (3).



Certificate Instructions

View



Certificate of Course Completion

Awarded to

Elizabeth Garcia

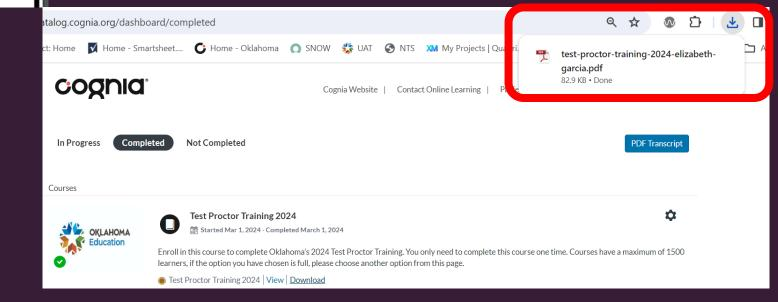
For achieving a passing score in

Test Proctor Training 2024

March 1, 2024



Download



Name on Certificate - Not Right?

- If you notice your name is incorrect for any reason on your module certificate.
- If you notice the name of your module certificate doesn't match the official name on your teaching certificate.

Contact for assistance:

clientcare@cognia.org





Certificate via Email

Email



Canvas Catalog Certificate Earned

https://dg01.redatatech.com/onprem_image_fetch?dep=eNTOdjrl%2FRqAY8VJjspViA%3D%3DyRxP39j%2Bz750y0ohEVQ%2Fld6%2BZb%2Bt41I3lrUQuml%2BD0fleK4u2UtdB1Nj8hxhc...



2

Certificate Earned for Test Proctor Training 2023

Hi Elizabeth Garcia,

You have earned a new certificate for completing Test Proctor Training 2024.

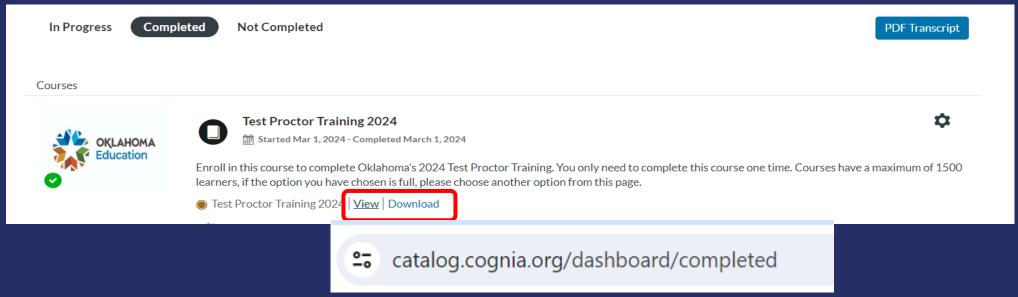
You can retrieve your certificate anytime by going to you dashboard in Canvas Catalog.

Keep learning,

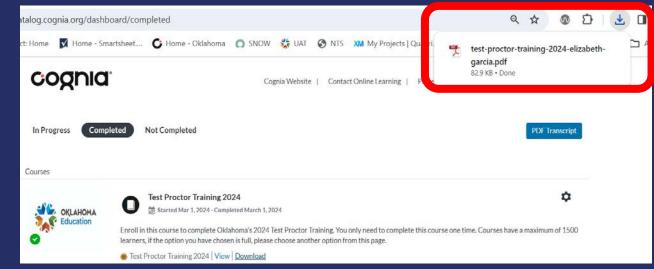
Cognia

View Certificate

Dashboard and Certificate







Name on Certificate - Not Right?

- If you notice your name is incorrect for any reason on your module certificate.
- If you notice the name of your module certificate doesn't match the official name on your teaching certificate.

Contact for assistance:

clientcare@cognia.org

Questions?